# VARIETAL SPECIFIC BARREL PROFILES

# Beaulieu Vineyard and Sea Smoke Cellars 2006 Pinot Noir

Domenica Totty, Beaulieu Vineyard Kris Curran, Sea Smoke Cellars Don Shroerder, Sea Smoke Cellars David Llodrá, World Cooperage Dr. James Swan, Consultant



#### **ABSTRACT**

Five French oak profiles that performed well with other varietals and had specific characteristics to complement Pinot noir wines were selected. These profiles were profiles 1, 27, 58, 78, and 80. Profiles 1, 27, and 80 are based on Burgundy style toasting and have been used for Chardonnay. Profiles 58 and 78 have been used in Merlot and other varietals when more toast is desired. The selection of these five French oak profiles will cover the different Pinot noir styles worldwide.

Two wineries from different wine regions of California were selected to do barrel experiments with this varietal. Beaulieu Vineyard aged a 2006 Pinot noir from Carneros for 6.5 months and Sea Smoke Cellars aged a 2006 Pinot noir from Santa Rita Hills for 5 months. Due to the difference of 1.5 months in the ageing period, different growing regions, and winemaking styles, the wines from Beaulieu Vineyard had higher concentrations of furfural than the wines from Sea Smoke. The other compounds extracted from oak were at low levels in both experiments with slight differences between wines.

The preliminary studies conducted on these Pinot noir wines showed a general preference for Profile I followed by Profiles 27 and 58. Profile 80 was preferred for Pinot noir wines with more body. During the 7th International Barrel Symposium both Pinot noir wines will be tasted and the preferences will be commented upon by the group of attendants.

#### INTRODUCTION

While the elevation of wine aroma and flavor by oak is sought after in most wines for the complexity and increase in impact that it brings, no wine is more demanding or 'fussy' than Pinot noir. In the two experiments presented, an effort was made to find profiles that particularly suited Pinot noir and to learn more about the underlying chemistry and sensory relationships.

The experiments performed by Beaulieu Vineyard and Sea Smoke used the same range of profiles. These were five in number and were French oak profiles 1, 27, 58, 78, and 80, the latter being a modification of profile 27. They are illustrated in Figure 1.

#### THE WINE

Producer: Beaulieu Vineyard

Year: 2006 Variety: Pinot Noir

Vineyard: BV9

Crush Date: 9/25/2006

#### Harvest Data

Total Acidity: 7.7

Brix: 27.7

pH: 3.32

Prior to fermenting, added: DAP; Fermaid K

Days of fermentation: II days Fermented with: Ruby.ferm

# Wine Analysis as of 12/8/2006

Alcohol: 15.5%

Total Acidity: 5.0

Volatile Acidity: 0.056

Free Sulfur Dioxide: 33

Total Sulfur Dioxide: 57

pH: 3.87

Residual Sugar: dry

#### **OAK DATA**

Source: French oak

# TRIAL EXECUTION

Sample Size: 4 barrels per variable

Oak Contact Time: 6.5 months
Bottling Date: 04/19/2007

# **THE TRIAL**

Profile 01

Profile 27

Profile 58

Profile 78

Profile 80

#### THE WINE

Producer: Sea Smoke Cellars

Year: 2006 Variety: Pinot Noir Vineyard: Sea Smoke Crush Date: 10/10/06

#### Harvest Data

Total Acidity: 0.75

Brix: 26.2 pH: 3.35

Prior to fermenting, added: Color Pro at 50ml/ton and SO<sub>2</sub> at 50ppm

Days of fermentation: 32 days

Fermented with: BRL 97, ML added after RS dry

# Wine Analysis

Alcohol: 15.2
Total Acidity: 0.69
Volatile Acidity: 0.61
Free Sulfur Dioxide: 35 ppm
Total Sulfur Dioxide: 75 ppm

pH: 3.48

Residual Sugar: 0.06mg/100ml

#### **OAK DATA**

Source: French oak

# TRIAL EXECUTION

Sample Size: 4 barrels per variable

Oak Contact Time: 5 months
Bottling Date: 04/26/2007

# **THE TRIAL**

Profile 01

Profile 27

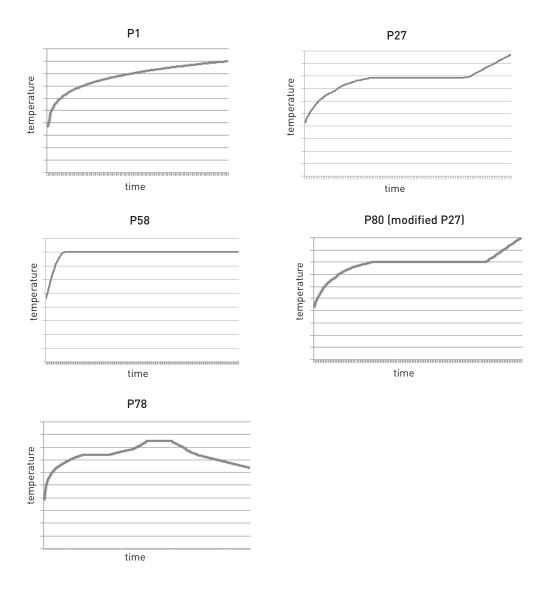
Profile 58

Profile 78

Profile 80

# **RESULTS AND DISCUSSION**

Figure 1. The profiles used in the Pinot noir experiment



Part I. Beaulieu Vineyard Pinot Noir Experiment
The samples were assessed by chemical analysis of the wood extractives and selected wine phenolics.
The chemical analysis is shown in Table I.

Table 1: Chemical analysis of the Beaulieu Vineyard samples (in mgL-1)							
Compound	P1	P27	P58	P78	P80		
Tannin breakdown compou	Tannin breakdown compounds						
Gallic acid	49.16	19.57	19.54	21.18	20.17		
Ellagic acid	0.66	0.42	0.02	0.26	0.19		
Hemicellulose caramelization compounds							
Furaneol	0.60	0.26	0.17	0.15	0.12		
5-Hmf	3.61	1.43	1.44	1.14	1.33		
5-Methyl furfural	1.03	0.40	0.45	0.48	0.45		
Furfural	6.17	3.11	2.87	3.35	2.87		
Wine phenolics							
Protocatechuic acid	2.79	1.05	1.26	1.45	1.24		
Epicatechin	164.19	66.80	64.49	74.82	70.72		
Chlorogenic acid	0.01	1E-36	0.02	0.03	0.02		
Caffeic acid	15.65	5.96	7.05	7.03	6.80		
Myricetin	6.13	2.86	2.05	2.26	2.18		
Quercetin	14.27	5.91	5.94	6.19	6.15		
Lignin degradation compounds							
Vanillic acid	6.84	3.00	2.70	2.78	2.74		
Syringic acid	18.70	7.71	7.62	8.29	7.71		
Vanillin	0.44	0.32	0.21	0.20	0.24		
Syringaldehyde	1.44	0.74	0.74	0.76	0.69		
Coniferaldehyde	0.10	0.05	0.03	0.03	0.03		
Smoke phenolics							
Phenol	0.11	0.07	0.18	0.11	0.20		
Guaiacol	0.01	0.01	0.02	0.02	0.01		
m/p-Cresol	1E-36	1E-36	0.06	1E-36	1E-36		
o-Cresol	1E-36	1E-36	1E-36	0.04	1E-36		
4-methyl guaiacol	0.01	0.02	0.01	0.03	0.01		
4-ethyl phenol	0.03	0.03	1E-36	0.02	1E-36		
4-ethyl guaiacol	0.01	0.02	1E-36	0.01	0.01		
Oak lactones							
Trans-lactone	0.082	0.049	0.04	0.027	0.044		
Cis-lactone	0.119	0.078	0.068	0.055	0.095		

The technique of Principal Components Analysis (PCA) was used to simplify the data shown by capturing its essential features in two dimensions (e.g. as a chart) and is shown in Figure 2. In this technique, each sample has its own location on the chart depending upon how much of each extractive it contains. The samples are shown as small barrels. Some of the compounds that were analyzed are shown as black arrows (vectors).

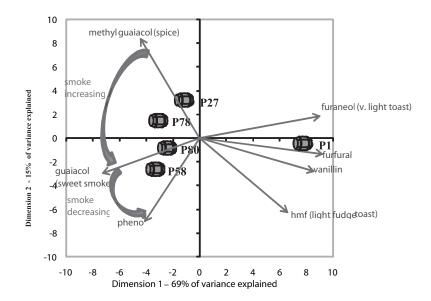


Figure 2. PCA evaluation of the major findings from Table 1, chemical analysis of the extractives from each profile

Inspection of Figure 2 shows that profile I, the oldest and the only water bent profile, is more distant from the newer ones. Profiles 27 to 80 are close together and therefore show a higher degree of similarity. The newer profiles form a fairly discrete group in the left two quadrants. Profile 80, which was a modified profile 27, is slightly higher in smoke due to the additional toasting time. The broad arrows in the left quadrants show how the profiles develop from spice through sweet smoke before the smoke starts to dissipate.

#### Part 2. The Sea Smoke Pinot Noir Experiment

As already mentioned, the experiments conducted by Beaulieu Vineyard and Sea Smoke used the same range of profiles. These were five in number and were profiles 1, 27, 58, 78, and 80.

It will also be shown that there are clear similarities between the results of the two experiments, whilst each retains subtle differences that contribute to the uniqueness of the two wines.

The results of the chemical analysis are shown in Table 2. Results are in mgL-1, i.e. parts per million in the wine on an 'as-is' basis.

Table 2: Chemical analysis	of the Sea	Smoke san	nples (in m	gL-1)		
Compound	P1	P27	P58	P78	P80	
Tannin breakdown compou						
Gallic acid	30.52	29.71	29.34	29.14	29.13	
Ellagic acid	0.68	0.65	0.88	0.80	0.82	
Hemicellulose caramelization compounds						
Furaneol	0.59	0.60	0.58	0.49	0.49	
5-Hmf	0.91	1.13	0.80	0.70	1.01	
5-Methyl furfural	0.45	0.40	0.48	0.43	0.41	
Furfural	2.17	1.12	2.50	2.34	1.74	
Wine phenolics						
Protocatechuic acid	1.89	1.69	1.58	1.51	1.63	
Epicatechin	104.59	101.10	100.84	100.78	96.42	
Chlorogenic acid	0.10	0.09	0.08	0.05	0.06	
Caffeic acid	5.25	5.10	5.26	5.11	4.90	
Myricetin	1.01	0.96	1.09	1.16	1.13	
Quercetin	4.98	4.73	5.34	5.21	4.47	
Lignin degradation compounds						
Vanillic acid	2.51	2.43	2.49	2.56	2.62	
Syringic acid	10.20	9.75	9.87	9.89	9.66	
Vanillin	0.28	0.29	0.27	0.16	0.25	
Syringaldehyde	0.91	1.11	0.92	1.01	1.11	
Coniferaldehyde	1.83	1.98	1.71	1.94	1.76	
Sinapaldehyde	0.01	1E-36	1E-36	1E-36	1E-36	
Smoke phenolics						
Phenol	1E-36	0.07	0.15	0.13	0.04	
Guaiacol	0.02	0.01	0.01	0.01	1E-36	
m/p-Cresol		1E-36	0.25	0.04	0.20	
o-Cresol		1E-36	0.04	1E-36	1E-36	
4-methyl guaiacol		0.01	0.04	0.02	0.02	
4-ethyl phenol		1E-36	0.04	0.05	1E-36	
4-ethyl guaiacol		0.01	1E-36	0.02	0.03	
Oak lactones						
Trans-lactone	0.032	0.052	0.047	0.044	0.029	

Once again, Principal Components Analysis (PCA) was used to simplify the data shown by capturing its essential features in two dimensions (e.g. as a chart) which is shown in Figure 6. In this technique each sample (wines from the profiled barrels) has its own location on the chart, depending upon how much of each extractive it contains. The samples are shown as small barrels. Some of the compounds that were analyzed are shown as black arrows.

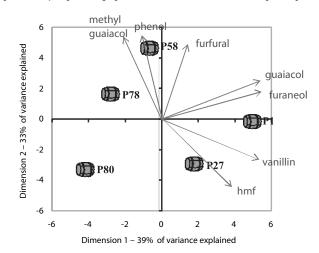


Figure 3. PCA evaluation of the major findings from Table 2, chemical analysis of the extractives from each profile

Inspection of Figure 3 shows that it is remarkably similar to the Beaulieu Vineyard results in Figure 2. However, the samples are more widely distributed vertically (i.e. in Dimension 2) and indeed Dimension 2 accounts for 33% of the information in the chemical analysis—compared to only 15% in Figure 2 in the Beaulieu Vineyard set. When the gray 'attribute' lines are examined, it can be seen that profile 1 is characterized by vanillin, furaneol, and hmf as before, but not to the same extent by furfural. Therefore, it can be assumed that the wine from profile 1 in this set will have less heavy toast style than profile 1 in the Beaulieu Vineyard set.

Part 3. Data Comparison of Sea Smoke and Beaulieu Vineyard Chemical Analysis

Because the Sea Smoke Pinot noir had only 5 months of oak contact time and the Beaulieu Vineyard had 6.5 months, it was expected to see less concentration of chemical compounds in the Sea Smoke wine. The following bar charts for the main chemical markers have been plotted putting each profile from each winery side by side.

In Figure 4, each profile has been labeled with the initials of the winery prior to the profile number. The largest difference in furfural is observed in profile I. Beaulieu Vineyard's profile I has the highest level of furfural of all the samples and overall the level of furfural is always lower in the Sea Smoke wine. The most significant differences between experiments for furfural are for profiles I and 27. The remaining profiles show only slightly lower levels in the Sea Smoke Pinot noir.

Figure 4. Furfural (in mgL-1)

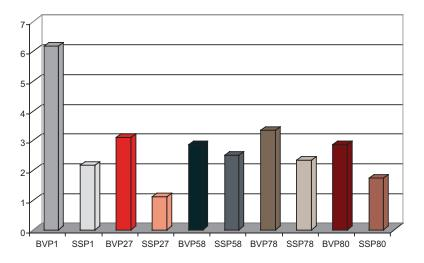


Figure 5. Vanillin (in mgL-1)

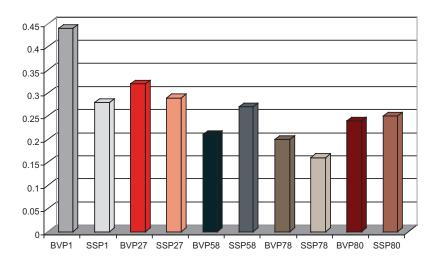
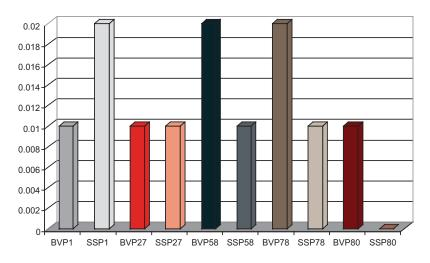


Figure 6. Guaiacol (in mgL-1)



With the exception of profiles 58 and 80, the trend is to have less vanillin in the Sea Smoke wine due to the shorter ageing. Even the difference between the two 80 profiles is not significant and, as commented before, other factors in each wine are affecting the extraction of compounds from oak. Due to the water bending, profile I shows larger amounts of vanillin and furfural than the other fire bent profiles. The longer ageing time on Beaulieu Vineyard Pinot noir shows this difference better.

The results are very similar for guaiacol even though the bar charts look different. The scale is only showing a difference in 0.01 mgL-1 and the perception of smoke character is not possible at these low levels of guaiacol. With the exception of profile 1, the other profiles show similar or lower levels for the Sea Smoke Pinot noir as expected. Similar smoke perception is expected from all the barrels tested in these experiments due to the low concentrations of guaiacol. Sometimes the perception of smoke is associated to toast, and furfural overlaps in the correlation of both sensory attributes. Thus a barrel could be perceived as smoke and it could be due to larger amounts of furfural associated to other compounds that are not analyzed.

#### **CONCLUSION**

Two Pinot noir wines, one from Southern California and the other from Northern California, were aged in five French oak profiles. Profiles 1, 27, 58, 78, and 80 were specifically selected for this variety of grape. Beaulieu Vineyard aged a 2006 Pinot noir from Carneros for 6.5 months and Sea Smoke Cellars aged a 2006 Pinot noir from Santa Rita Hills for 5 months. The difference in ageing time had an effect in the amount of extractives from oak, being slightly lower in the Sea Smoke Pinot noir for the compounds that have an aromatic impact. Furfural was the clearest example. The Beaulieu Vineyard wine for all the profiles showed a higher level than the Sea Smoke.

Sensory evaluation was not performed for these experiments and the preference by the group of tasters attending the 7th International Barrel Symposium will be very useful to define what profiles complement Pinot noir better for each of the wine styles. The preliminary sensory studies completed by winemakers and researchers showed a preference for profile 1, followed by profile 27 and profile 58 respectively. Profile 80 is a toastier version of profile 27, and for bigger Pinot noir wines profile 80 could be preferred over profile 27.

#### **TASTING RESULTS**

Beaulieu Vineyard	Average Rank	Sea Smoke Cellars	Average Rank
Profile 80	2.59	Profile 80	2.80
Profile 27	3.02	Profile 58	2.84
Profile 58	3.10	Profile 78	2.91
Profile 78	3.11	Profile 01	3.14
Profile 01	3.17	Profile 27	3.30